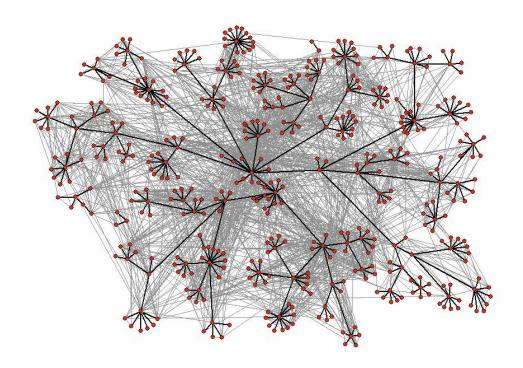
# Social and Information Networks



#### Resources

Many of the things that we cover are from papers. But some references are the following books:



**Duncan Watts: Six Degrees: The Science of a Connected Age** A nontechnical introduction for the topics we covered and more



David Easley, Jon Kleinberg: Networks, Crowds, and Markets: Reasoning About a Highly Connected World An introductory textbook with a lot of topics on networks (social and not) Also free at: http://www.cs.cornell.edu/home/kleinber/networks-book/

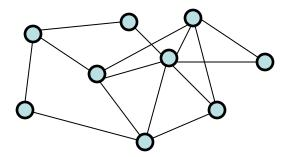
#### Malcolm Gladwell: The Tipping Point: How Little Things Can Make a Big Difference

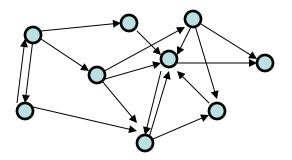
About success stories about how the tipping point works; an easy and interesting read

Nicholas Christakis and James Fowler: Connected: The Surprising Power of Our Social Networks and How They Shape Our Lives General discussion about social networks, especially offline

### What Is a Social Network?

• Social network: graph that represents relationships between independent agents.



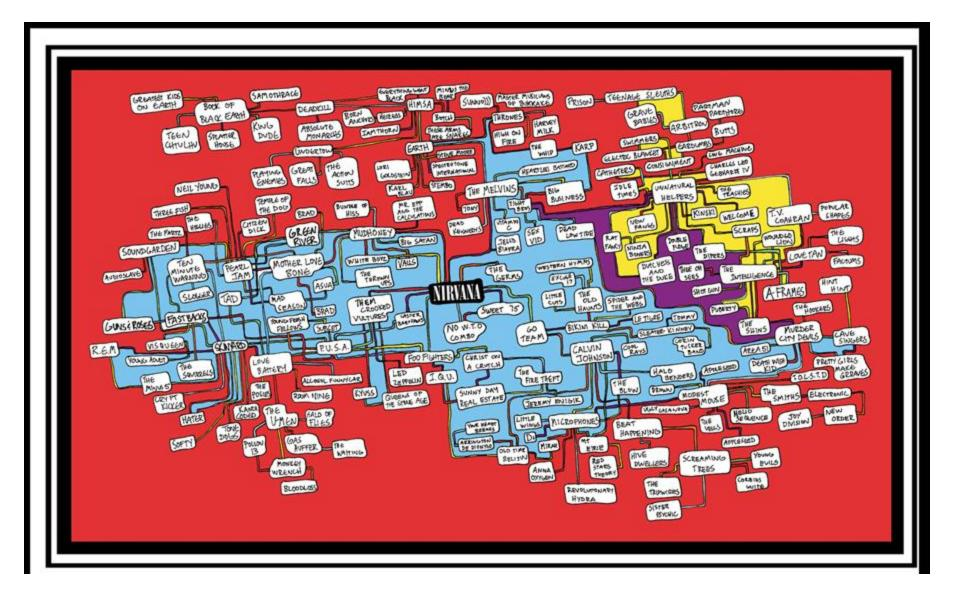


#### Social Networks Are Everywhere and Are Important!


#### Offline:

- Friendship network
  - "Show me your friend and I'll show you who you are!"
- Professional contacts
  - Finding jobs
- Network of colleagues
  - Learning new techniques
- Network of animals
  - E.g., two cows are connected if they have been in the same area
  - Mad-cow disease

#### Nirvana

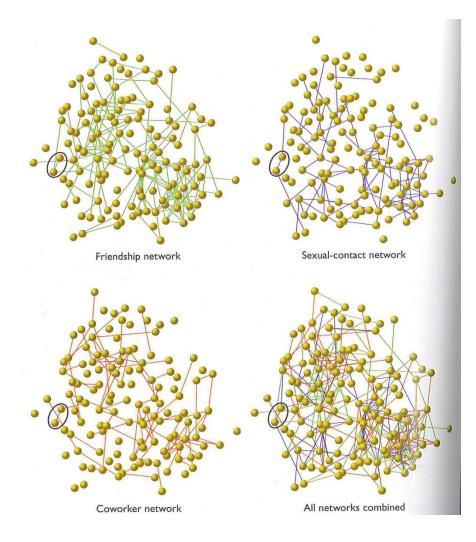


#### http://www.seattlebandmap.com





#### **Multiple Social Networks**



#### **Examples:**

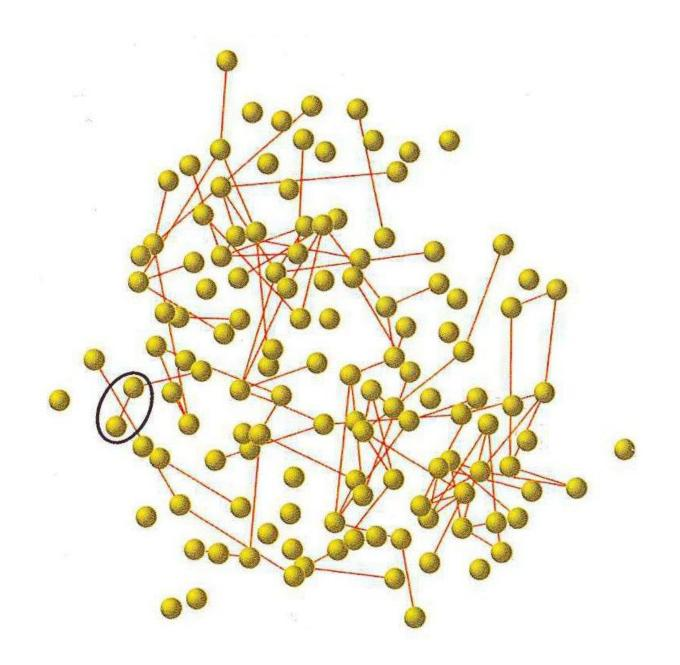
- Obesity:
  - People with obese friends have higher probability to become obese

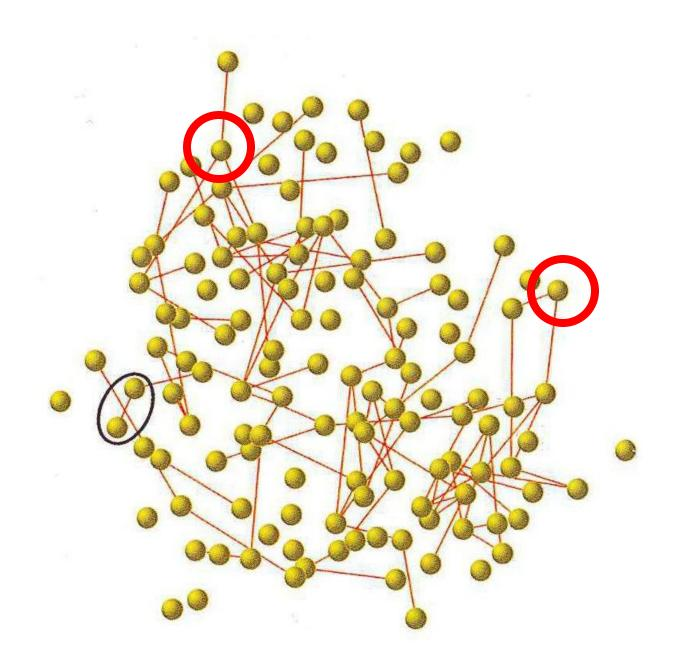
#### Smoking

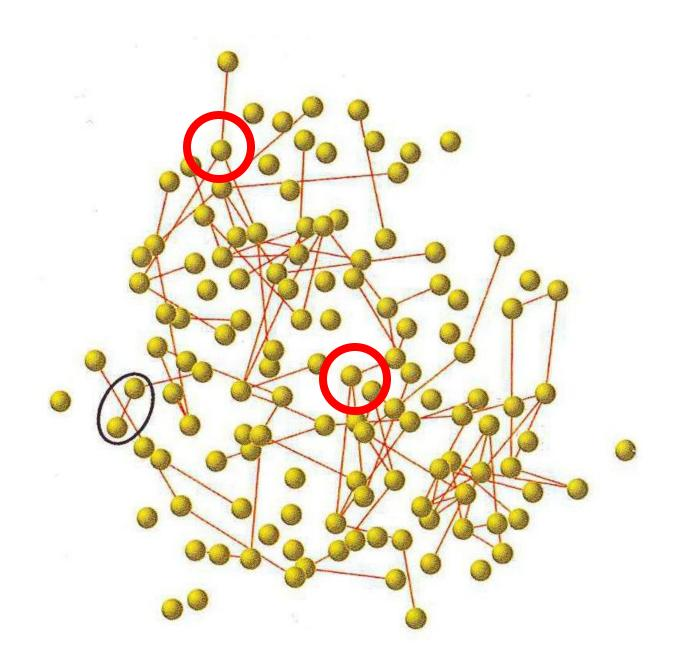
- If your friends smoke you have higher chances to smoke

#### Happiness

- If your friends make you happy you become happy
- There is effect not only to friends, but to friends of friends and to friends of friends of friends







#### Social Networks Are Everywhere and Are Important!

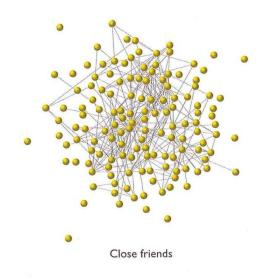
#### Online — Web 2.0 systems:

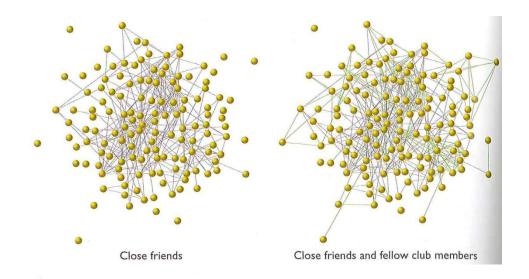
tak skype" Social networking systems msn<sup>1</sup> Messenger Linked in. twitter facebook myspace.com a place for friends. Content sharing systems yelpes digg flickr You Tube delicious Content creation systems WIKIPEDIA YAHOO! ANSWERS Online games

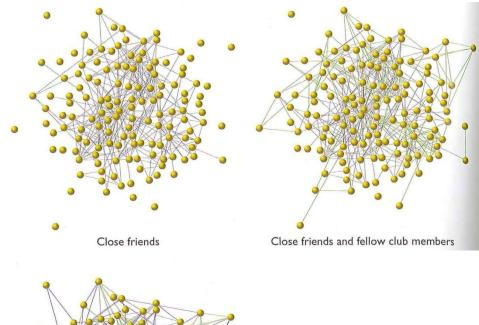


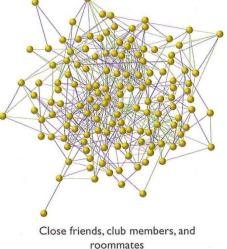


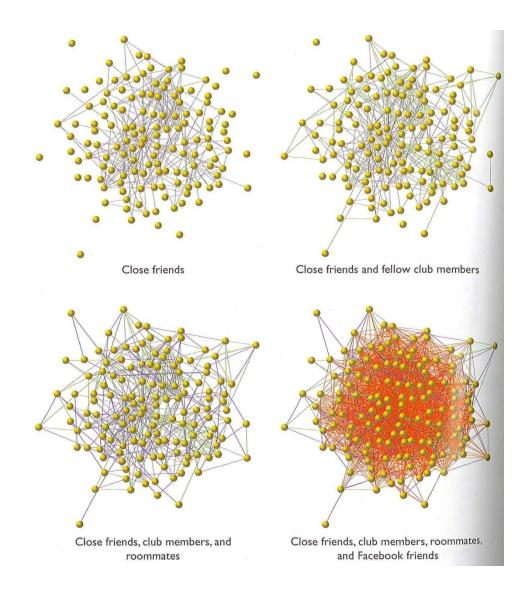
- People switch more and more of their interactions from offline to online
- Pushing the # of contacts we can keep track of (Dunbar number)
- Redefining privacy
- Ideal for experiments in social sciences:
  - Ability to measure and record all activities
  - Massive data sets











## **Structure of Social Networks**

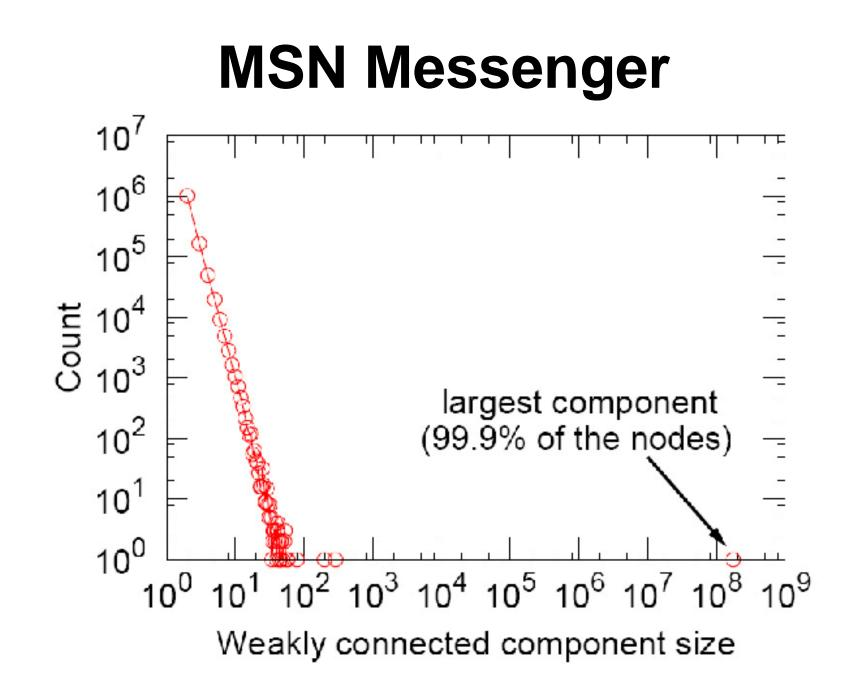
- Social networks are an example of **complex networks**
- Other examples:
  - WWW, Citation graph, Biological networks, Internet, Telephone networks, Electricity grid, ...
- Studied by Mathematicians, Physicists, Computer Scientists, Sociologists, Biologists
- A lot of similar characteristics

#### **Structure of Complex Networks**

- 1. One giant component
- 2. Power-law degree distributions
- 3. Globally sparse, locally dense
- 4. Small world

## **Giant Component**

- There is a large connected component containing the vast majority of the nodes
- The second smallest is much much smaller
- There are a lot of disconnected nodes



#### **Power-Law Degree Distributions**

- The degree distributions of the networks follow a powerlaw distribution
- What is power law?

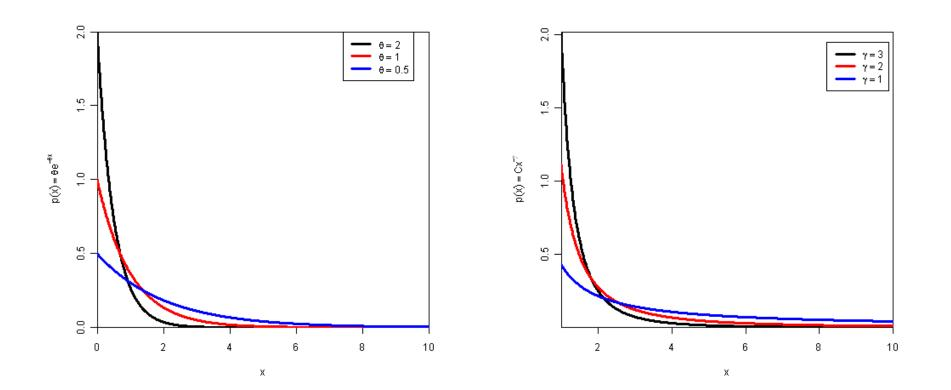
### **Power-Law Distribution**

• Exponential distribution:

Power-law distribution:

$$p(x) = \theta e^{-\theta x}$$

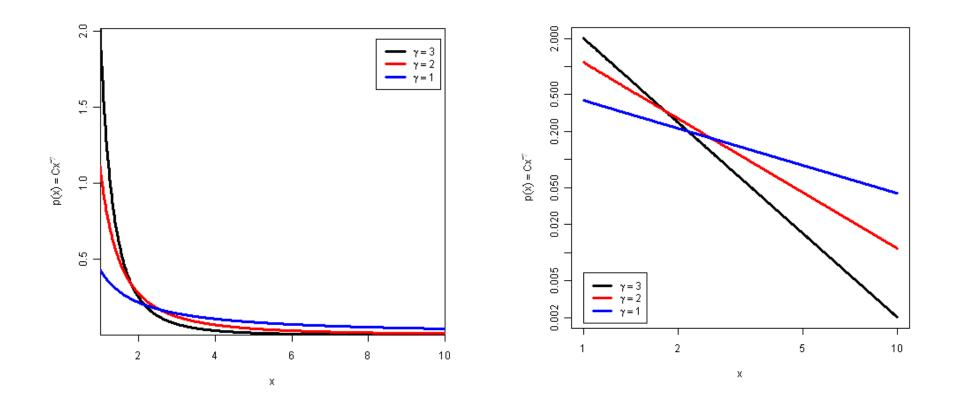
$$p(x) = C \cdot x^{-\gamma}$$



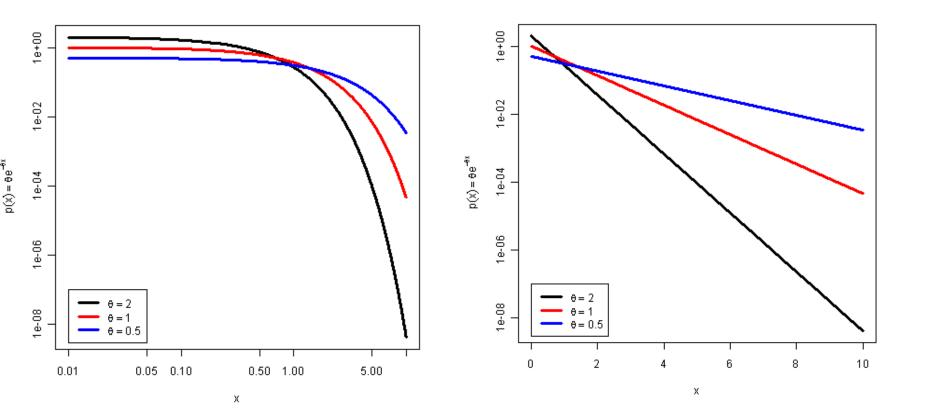
### **Power-Law Distribution - 2**

- It is a heavy-tail distribution
- Heavy tail: It decays slower than an exponential
- It is also called scale-free:  $f(ax) = b \cdot f(x)$
- It appears in many places:
  - Degree distribution
  - Population of cities
  - Word frequencies
  - Website hits
  - Income

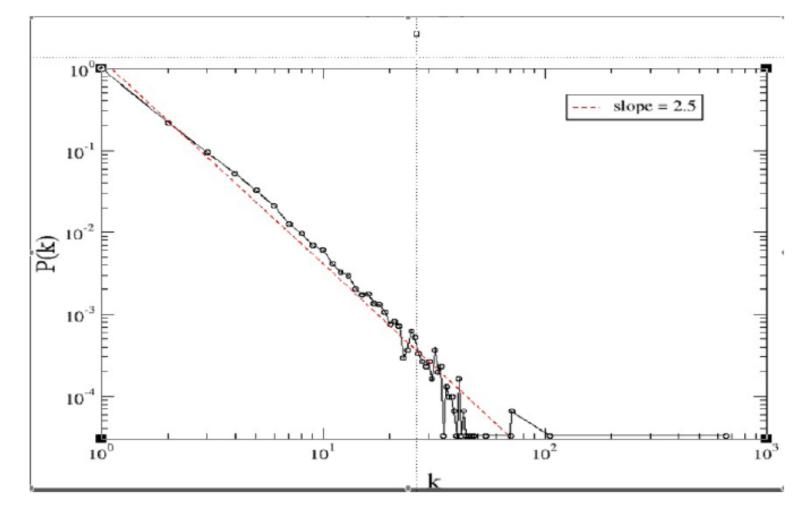
#### **Power-Law Distribution - 3**



#### **Exponential Distribution**

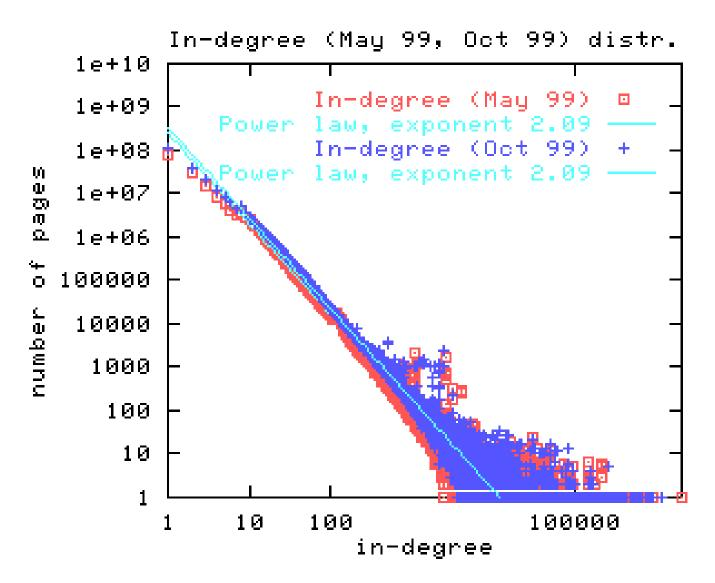


#### **Back to Degree Distributions**

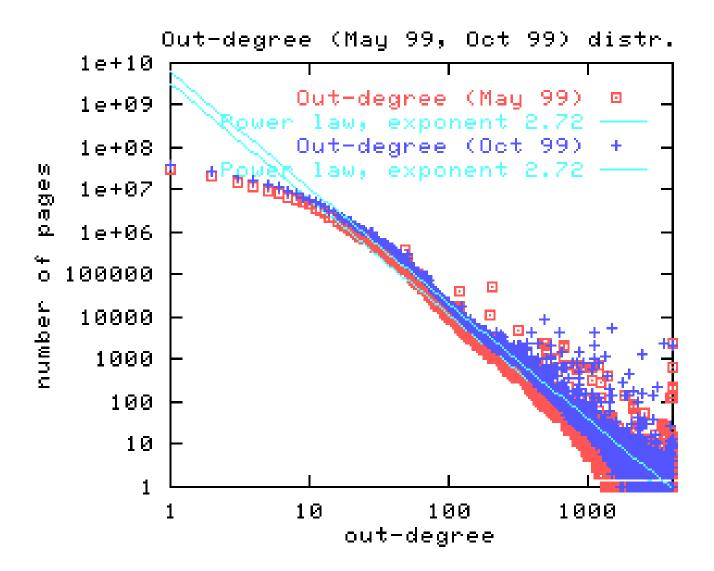


**Internet Graph** 

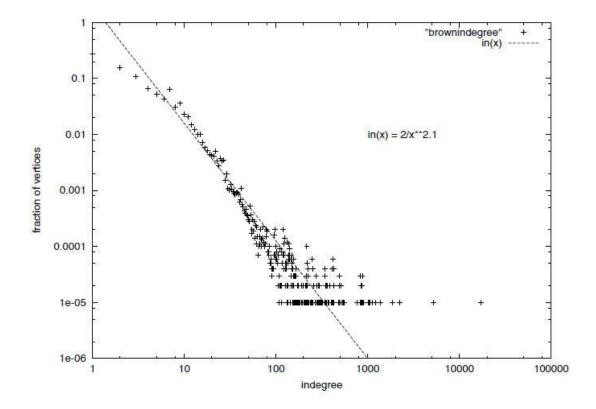
#### Web Graph Indegree



#### Web Graph Outdegree

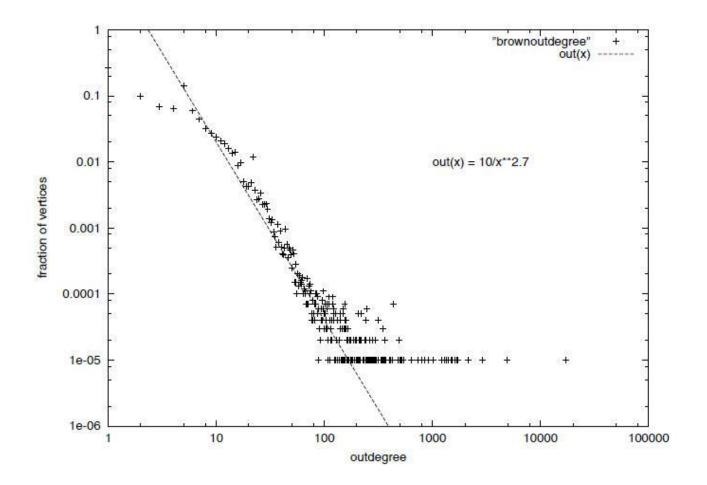


#### **Degree Distributions**



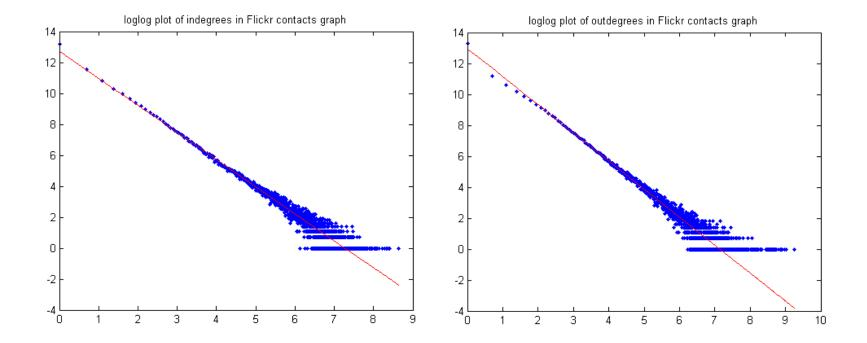
Indegree of the \*.brown.edu domain

#### **Degree Distributions**

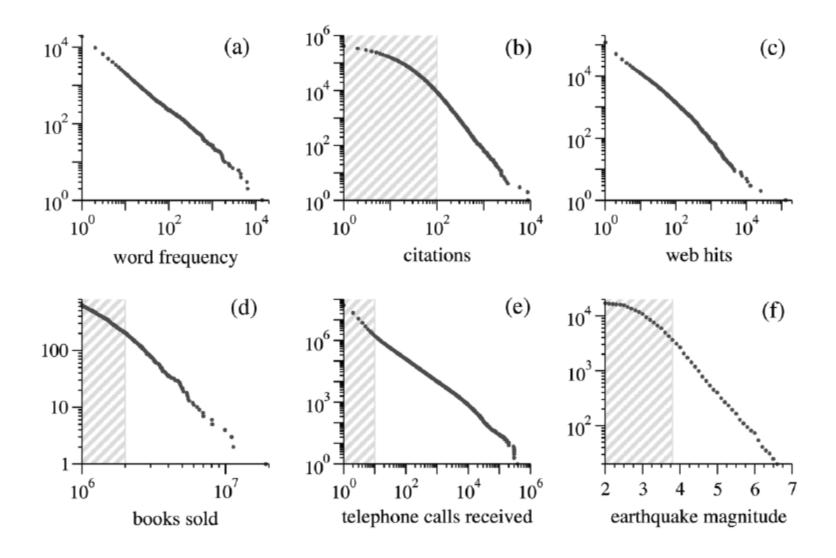


Outdegree of the \*.brown.edu domain

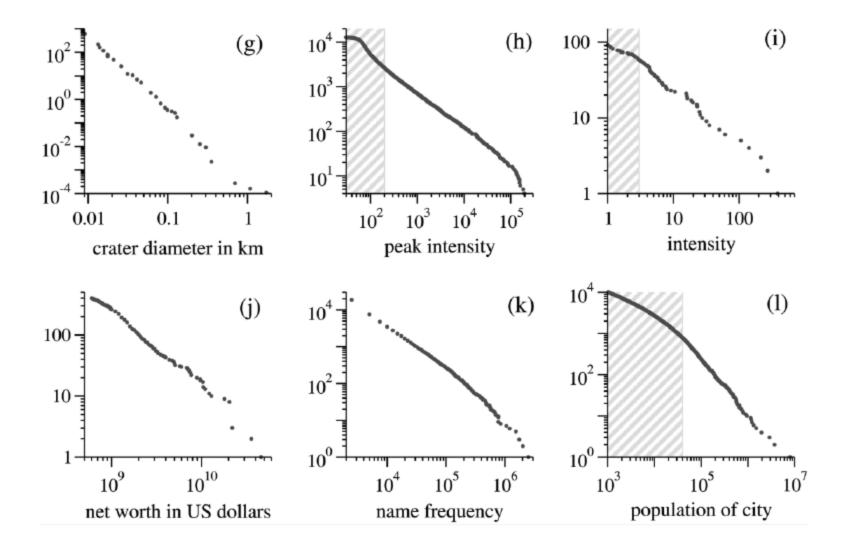
# Flickr Graph, Indegrees & Outdegrees



#### **Power Laws Everywhere**



#### Power Laws Everywhere – 2



#### **Power Laws Everywhere - 3**

Figure 4. Cumulative distributions or 'rank/frequency plots' of twelve quantities reputed to follow power laws. The distributions were computed as described in Appendix A. Data in the shaded regions were excluded from the calculations of the exponents in table 1. Source references for the data are given in the text. (a) Numbers of occurrences of words in the novel *Moby Dick* by Hermann Melville. (b) Numbers of citations to scientific papers published in 1981, from time of publication until June 1997. (c) Numbers of hits on web sites by 60000 users of the America Online Internet service for the day of 1 December 1997. (d) Numbers of copies of bestselling books sold in the US between 1895 and 1965. (e) Number of calls received by AT&T telephone customers in the US for a single day. (f) Magnitude of earthquakes in California between January 1910 and May 1992. Magnitude is proportional to the logarithm of the maximum amplitude of the earthquake, and hence the distribution obeys a power law even though the horizontal axis is linear. (g) Diameter of craters on the moon. Vertical axis is measured per square kilometre. (h) Peak gamma-ray intensity of solar flares in counts per second, measured from Earth orbit between February 1980 and November 1989. (i) Intensity of wars from 1816 to 1980, measured as battle deaths per 10000 of the population of the participating countries. (j) Aggregate net worth in dollars of the richest individuals in the US in October 2003. (k) Frequency of occurrence of family names in the US in the year 1990. (l) Populations of US cities in the year 2000.

### **Globally Sparse, Locally Dense**

- Social networks are sparse, i.e. small number of edges (think of facebook)
- They are locally dense: many of my friends are friends with each other

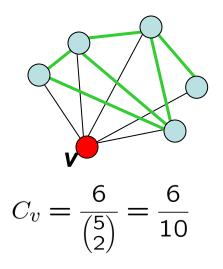
Can we measure that?

Expected number of triangles if links are random? Actual number of triangles?

# **Clustering Coefficient**

How many of your friends are friends?

Clustering Coefficient  $C_v$  of user v measures the density of its neighborhood.



$$C_v = \frac{|\{e_{uw} : u, w \text{ neighbors of } v\}}{\binom{d_v}{2}}$$

 $C_v = 1$  if all friends also linked to each-other  $C_v = 0$  if no friends linked to each-other

For the entire graph:

$$C(G) = \frac{1}{n} \sum_{v \in V} C_v$$

#### Small world problem

- What is the probability that two random people will know each other
  - directly
  - through a path of acquaintances
  - through a short path of acquaintances
- Social networks are
  - tightly woven
  - individuals far in physical/social space linked to each other
- O How to study this?

#### Milgram experiment, 1967





Target person in Boston, sources in Nebraska

Letter must be passed according to: "If you do not know the target person on a personal basis, do not try to contact him directly. Instead, mail this folder to a personal acquaintance who is more likely than you to know the target person."

5% of letters made it to the destination

Two random people were connected on average by a path of six acquaintances: six degrees of separation

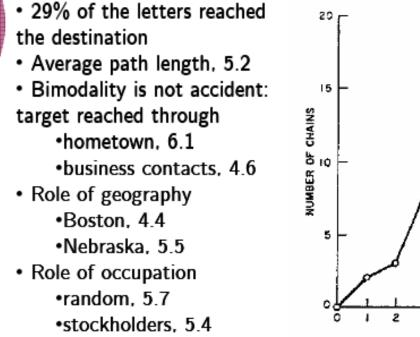
#### Travers-Milgram experiment, 1969

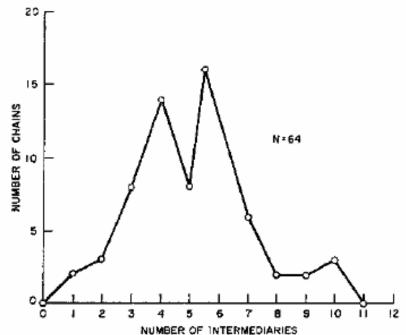
- More detailed and scientific study
- Arbitrary target
  - Lives in Sharon, MA
  - Works in Boston, MA
  - Stockbroker
- Three sets of sources
  - ~100 random people in Boston
  - ~100 random people in Nebraska
  - ~100 random blue-chip stockholders in Nebraska

#### Rules for participants: Local routing

- Description of the study
- Name of the target person, address, occupation, place of employment, college/year of graduation, military service, wife's name and hometown
- "If you know the target person on a personal basis, mail this folder directly to him (her). Do this only if you have previously met the target person and know each other on a first name basis. If you do not know the target person on a personal basis, do not try to contact him directly. Instead, mail this folder to a personal acquaintance who is more likely than you to know the target person."

#### Experimental findings

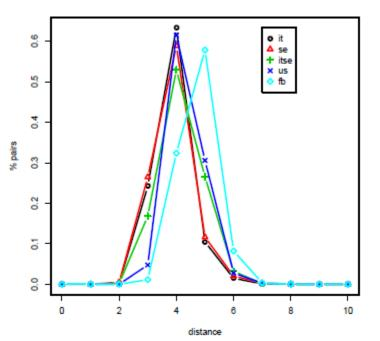


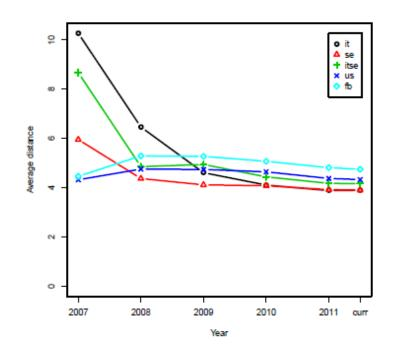


# Small World – Facebook study

In January 2012 researchers from Facebook and University of Milan published results on the Facebook network

- Active users on May 2011
- *n* = 721M, *m* = 69 B
- Average distance = 4.74





## Small World – Facebook study

#### The New York Times

#### Business Day Technology

#### Separating You and Me? 4.74 Degrees

By JOHN MARKOFF and SOMINI SENGUPTA Published: November 21, 2011

The world is even smaller than you thought.



Jon Kleinberg of Cornell said weak ties could be important.

#### Well

Share your thoughts on this column at the Well blog.



Adding a new chapter to the research that cemented the phrase "six degrees of separation" into the language, scientists at <u>Facebook</u> and the University of Milan reported on Monday that the average number of acquaintances separating any two people in the world was not six but 4.74.

The original "six degrees" finding,

published in 1967 by the psychologist Stanley Milgram, was drawn from 296 volunteers who were asked to send a message by postcard, through friends and then friends of friends, to a specific person in a Boston suburb.

The new research used a slightly bigger cohort: 721 million Facebook users, more than one-tenth of the world's population. <u>The findings</u> were posted on Facebook's site Monday night.

